

Widespread Lavatory Faucet SLW-5412 **Installation and Service Instructions**



Model Number

SLW-5412..... Lavatory faucet with

pop-up drain

Decorative Finish Code

Append to part numbers when applicable

-STN Satin Nickel

-ORB Oil Rubbed Bronze

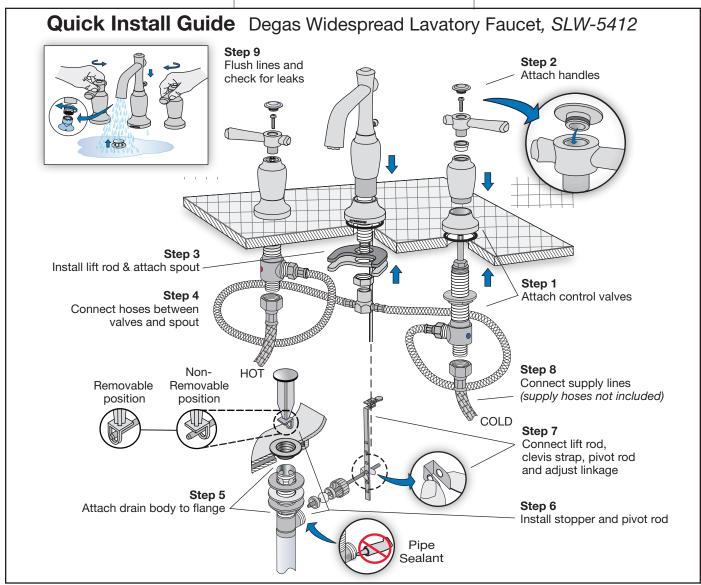
Chrome (standard)



Need Help?

Contact Symmons customer service at P: (800) 796-6667, F: (800) 961-9621 Email: gethelp@symmons.com Monday - Friday 7:30 am - 6:00 pm EST

Please check Symmons website for technical help, the latest product information and warranty policy. www.symmons.com/service

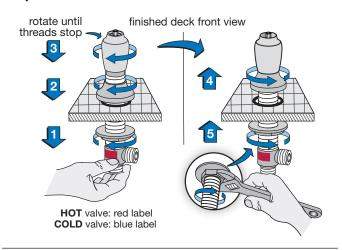


MARNING: This product can expose you to chemicals including lead, which is known to the state of California to cause cancer, birth defects, or other reproductive harm. For more information, go to www.P65Warnings.ca.gov.

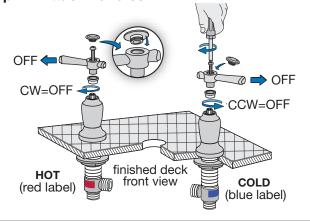
Installation Instructions

Caution: If replacing an older faucet ensure water supply is turned OFF before removing, then open faucet valves to relieve water pressure.

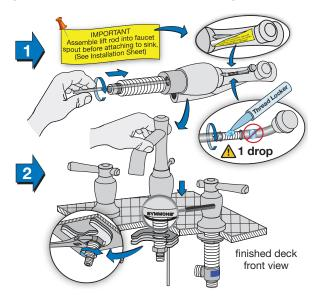
Step 1 Attach hot & cold control valves



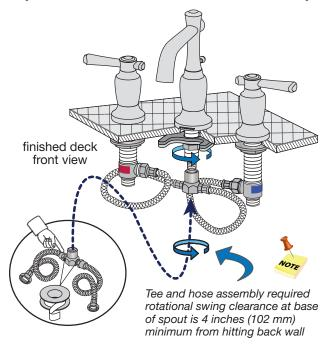
Step 2 Attach handles



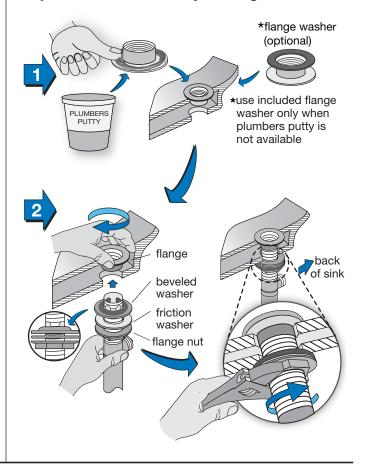
Step 3 Install lift rod and attach spout



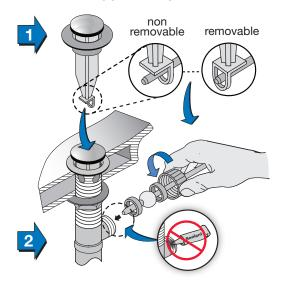
Step 4 Connect hoses between valves & spout



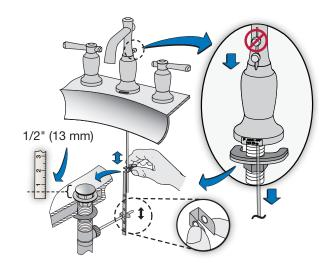
Step 5 Attach drain body to flange



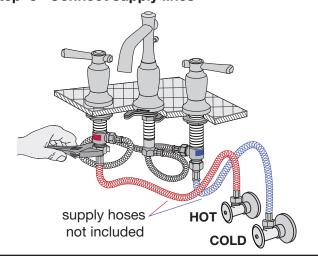
Step 6 Install stopper and pivot rod



Step 7 Connect lift rod and adjust linkage



Step 8 Connect supply lines



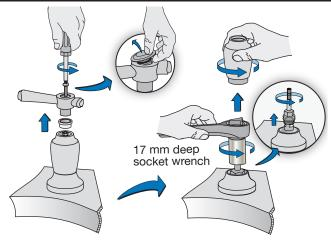
Step 9 Flush water supply lines

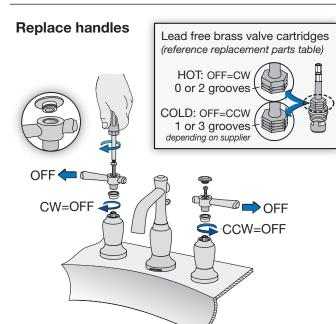


Care of faucet finish

Clean finish area by using mild soap and water or non-abrasive cleaner and then rinse immediately. A non-abrasive wax may be used to preserve finish area.

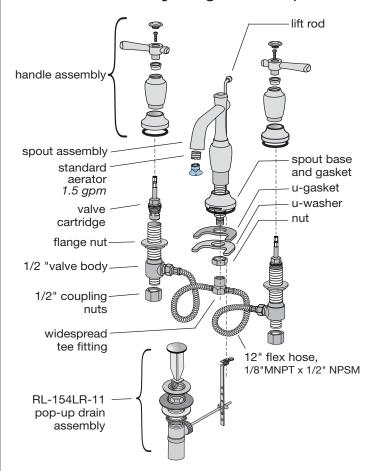
Valve cartridge replacement





Dimensions Degas Widespread Lavatory Faucet, SLW-5412 8"(203 mm) min !-16"(406 mm) max 1-1/8" 4" (102 mm) min-2-1/4" dia (29 mm) (57 mm) 7-3/8" 2-3/4" (70 mm)-(186 mm) (129 mm) 1/8"-4-1/2" (102 mm) Deck thickness (115 mm) (4 mm) √-2" dia 1-5/8" (41 mm) max (51 mm) Hole size Hole size - 1" dia 5/8" dia 1-1/8" (29 mm) min 1-1/8" (29 mm) min 1-1/4" (32 mm) max (25 mm) (17 mm) 1-1/4" (32 mm) max 5/8" (16 mm) 1/2"-14 NPSM Note: Dimensions subject to change without notice Flexible hose

Parts Assembly Degas Widespread Lavatory Faucet, SLW-5412



Replacement Part Kits	
Part Number	Item
WSF-542L-KIT *	Single handle kit
1 handle assembly included; used for either hot or cold	plug button phillips panhead (M4x.7x16 mm) handle
	bushing
	handle escutcheon base and gasket
	Aerator flow rates Aerator
LN-333-KIT	2.2 gpm (8.3L/min)
FLR-102-1.5-KIT	1.5 gpm (5.7L/min)
LN-742-KIT	1.0 gpm (3.8L/min) aerator removal tool included in all kits, p/n LN-383
	Valve cartridge, lead free brass
KN-114E	HOT: OFF = CW 0 or 2 grooves
KN-113E	COLD: OFF = CCW 1 or 3 grooves
RL-205 *	<u>Lift rod</u>

Ordering replacement parts:

Call Symmons customer service at (800) 796-6667, M-F 7:30 am - 7:30 pm EST or check our website at www.symmons.com for a list of Symmons distributors.

* Note: When ordering replacements parts for faucets with an optional decorative finish, append appropriate three letter finish suffix code to part numbers marked with an asterisk (*).

Symmons Industries, Inc. ■ 31 Brooks Drive ■ Braintree, MA 02184

Phone: (800) 796-6667 Fax: (800) 961-9621

Website: symmons.com ■ Email: gethelp@symmons.com

