# PC2048D4 Profiles™ Cabinet - Specification Sheet

# **Features**

- Color and style matched to Profiles styling suite.
- Quiet close Safeseal® Gasket
- Mirrored interior with 4 adjustable glass shelves
- Includes magnetic storage area
- Includes installation hardware for recess mounting
- Can be recessed or surface mounted (surface mounting kit required)
- Electric Option Cabinet:
  - Standard knock out for 1/2" (13 mm) cable connector
  - Wired internally Front access serviceability
  - Two USB charging ports
  - One 15A, 120VAC outlet

### Construction

- Satin anodized aluminum body
- 3 mirror design rear of cabinet and both sides of door
- Blum 170° self-closing hinges
- Safeseal® Gasket with sealed corners on cabinet body
- Adjustable shelving at 2" (51 mm) increments

## Codes/Standards Applicable

- Electric Option Models are ETL certified to:
  - UL 962
  - CSA Standard C22.2 No. 68

# Dimensions

Height: 48" (1219 mm) Width: 19-1/4" (489 mm)

Depth: 4-11/16" (119 mm) when surface mounted

15/16" (24 mm) when recessed

#### Options

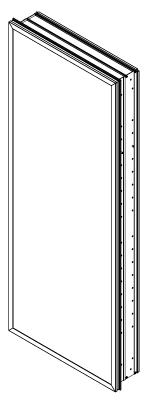
- Non-handed, Left or Right hand hinged
- Electric includes two USB (3 amp max combined) and one 120VAC outlet in Interior
- Other widths / heights / depths available

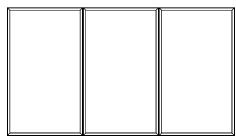
# Installation Options

**Recessed Mount** - Rough Opening - 47-1/4" H x 18-1/2" W x 4" D (1200 mm H x 470 mm W x 102 mm D)

Surface Mount - Reference Surface Mount Kit when ordering

MSMK48D4P - Plain Mirror Kit





Example: Ganging Cabinet-to-Cabinet Arrangement

Model Number Key								
Profiles	Cabinet	Width	Height	Depth	Frame Width	Hinge Location	Options	Metal Frame Finish
Р	С	20	48	D4	T = 3/4"	L = Left	N = Non-Electric	76 = Chrome
						R = Right	E = Electric	77 = Polished Nickel
						N = Non-Handed		82 = Matte Gold
								83 = Matte Black

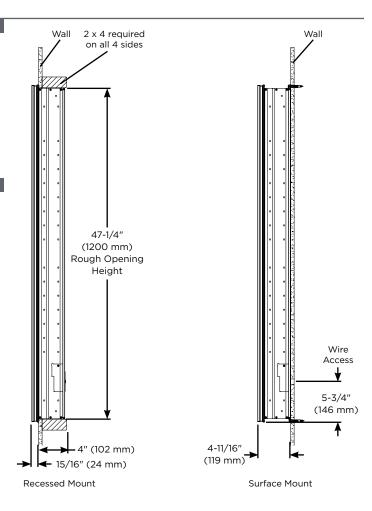
### **Electrical System**

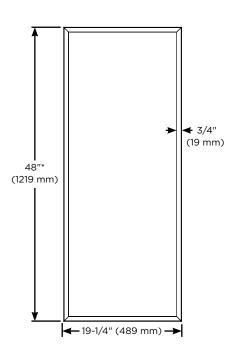
Electrical system requirement for electric option cabinets

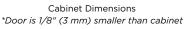
- Source: 120 VAC 60HZ 20 GFI circuit
- Load: 120 VAC 15A max
- Field wire location as shown in drawing
- 1/2" conduit (Ø 7/8" actual) electrical knockout location shown below
- USB charging ports

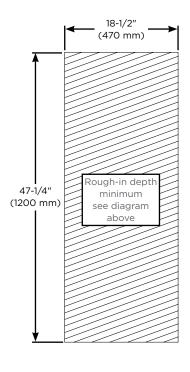
#### Optional Accessories

- · Assorted glass bins:
  - Small (GLASSBIN3.25)
  - Medium (GLASSBIN5.25)
  - Large (GLASSBIN8.5)
- Pull-out Magnifying Mirror POMM
- Push-to-open Kit MPUSHKIT
- Safety Lock Box SLB
- Swing out Magnifying Mirror SOMM
- Razor/phone holder MA-TRAY2.5
- 3 tier tray, 3 Inch MA-TRAY3
- 3 tier tray, 5 Inch MA-TRAY5

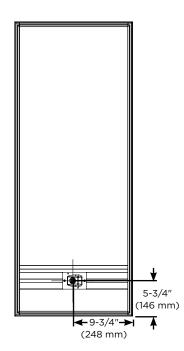








Rough-in Dimensions Recessed mount only



Back of Cabinet - Wire Access Location

