PRODUCT SHEET

ELEGANCIA 7242

With shapes and lines that take us back to the Victorian era, this collection transcends time, fitting right in with today's styles.



PRODUCT NO.

MODEL	тми	TUB
C10	BELVRDA0T-XX	BELVRDA0N-XX
C11	BELVODB0T-XX	BELVODB0N-XX
C12	BELVRBC0T-XX	BELVRBC0N-XX
C13	BELVODD0T-XX	BELVODD0N-XX
C14	BELVODE0T-XX	BELVODE0N-XX

THERMOMASSEUR (TMU) Hydro-thermo massage • Air jet system	\$
Jets	40
1 heated backrest	Included
MiaPlus [®] Control	Included
Geysair®	Included
AromaCloud [®] BAROMAC	\$
Illuzio Chromatherapy BCHRO6	\$
2 nd heated backrest (WTS-1 zone) BSHB	\$
TUB	¢

Soaker	Ψ
AromaCloud [®] BAROMAC	\$
Illuzio Chromatherapy BCHRO6	\$
WarmTouchShell® BWTS	\$
DOT control	Included with therapy
2 nd WarmTouchShell [®] BWTS2	\$

FEATURES

Installation type		Drop-in & Alcove (3 walls) for C12 only		
No. of bathers	* *	Armrests	4	
US gallons	60	Grab bars (color match)	2	
Imp. gallons	50			
STANDARD COLOR				
White 01 Biscuit 02			Included	

Podium C11

OPTIONS (UPCHARGE APPLICABLE)					
COLOR					
Gray 05			\$		
SKIRT (with C12 only)		MULTIFIT BSMUL-XX		SJ-1 BSJ1-XX	
White 01, Biscuit 02		\$		\$	
Gray 05		\$		\$	
GRAB BARS		G11 METALLIC BGBG11-XX		CLEAR ACRYLIC* BGBG10-XX	
Chrome 07	Chrome 07			\$	
Brushed Nickel 09		\$		\$	
Polished Nickel 10		\$		N/A	
WASTE & OVERFLOW	D13 BOVERD13	3-XX	BC	D14** OVERD14-XX	
Chrome 07	\$		\$		
White 01, Biscuit 02		N/A	\$		
Brushed Nickel 09, Polished Nickel 10	\$	\$			
Unplated 00, Oil-rubbed Bronze 11	Unplated 00, Oil-rubbed Bronze 11 \$			N/A	
TILE FLANGE (for C12 contour only) (specify front or back)					
Drdered with bath (not installed) BTILEN				\$	
actory-installed. Front BTILEF, Back BTILEB, ipecial installation BTILEO			\$		
CONTROL (TMU only)					
MiaMulti [®] BMIAM2-XX	/liaMulti® BMIAM2-XX			\$	

Don't forget to select a contour among the 5 available to choose from.
* Specify insert finish. With Chrome or Brushed Nickel inserts.
** Piping is not included for this model (D14).

TOTAL PRICE



\$



Contour C11

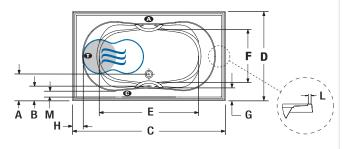
ELEGANCIA 7242

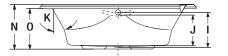


Contour C11

INSTALLATION

When tile flange is added, the AromaCloud® will automatically be installed on the opposite side of the flange.





LETTER	DESCRIPTION	MEASURE
А	Outside edge to center waste	12 5/8"
В	Outside edge to overflow	6 5/8"
с	Total length	71 1/2"
D	Total width	41 1/2"
E	Bathing well length	47 1/4"
F	Bathing well width	25 3/8"
G	Deck width (widest point)	6 1/4"
н	Deck width at backrest end	5 1/8"
I	Height from waste to center of overflow	16″
J	Maximum water level	14 1/4"
к	Slope of backrest	30°
L	Flat contour width (narrowest point) C12 only	0 5/8"

AromaCloud[®] position

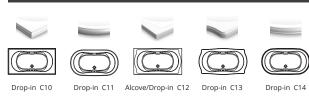
Control position when factory-installed (Mia[®] or DOT)

Turbine position (TMU)

Indicates heated backrest (TMU)

(indicates WarmTouchShell® position (TUB)

CHOOSE YOUR CONTOUR



LETTER	м	Ν	0
DESCRIPTION	Deck width (narrowest point)	Height from bottom of tub to top deck	Height from bottom of tub to bottom of lip
C10	2 5/8″	20 3/4"	18″
C11	2 7/8″	20 5/8"	17 1/8″
C12	1 7/8″	21″	19"
C13	2″	20 5/8"	18 5/8″
C14	2 1/2"	20 3/4"	18″

TECHNICAL SP	ECIFICATIONS		
Hot water supply required	Should be 70% of water capacity of TUB or greater.	Cutting template	# 90000041 (C11, C13 & C14)
	Access to the pump must be at least 18" x 22". Standard connection is 20 A. 120 V, 60 hz,	Approx. shipping weight	141 lbs
Turbine	dedicated line with a Ground-Fault Circuit Interrupter (GFCI). For any additional option, a second line is needed 15 A. 120 V, 60 hz, dedicated line with a GFCI. Air vent necessary:	Turbine power	550 W
	2" x 4" minimum.	Air heater	600 W
Other	Optional tile flange for C12 contour (specify front or back).	WARRANTY	
Our products must be installed by certified professionals only and according to our Owner's Manual as well as federal, provincial/state and local building codes and regulations (www.bainultra.com/documentation/documentation).		Controls-LED-Geysair*	5 years
provincial/state al	ind local building codes and regulations (www.bainultra.com/documentation/documentation).	Bath & turbine*	20 years

* Some restrictions apply | www.bainultra.com/warranty



The specifications shown indicate the outer edge dimension and the inside bathing capacity dimension measured at air jets' height. The manufacturer accepts a 1/4" [0.64 cm] variance. There are variations on each product and specifications are subject to change as we improve upon our product as required. The dimensions needed for site preparation and structure building will differ. BainUltra® assumes no responsibility for preparatory work done prior to the product being on site.