
$48 \times 36 \times 79$ inches



FEATURES

- Above floor rough
- Shower stall
- Smooth wall finish
- Integral toiletry shelves
- Slip resistant, textured bottom
- Left or right single seat
- East zone only
- Center drain
- AcrylX[™] applied acrylic surface
- Lifetime limited warranty

OPTIONS

- Brass shower drain
- Grab bar reinforcement
- Factory installed assisted care grab bars
- Shower Door Series LO517

AQUATIC ADVANTAGE

- National distribution
- 6 manufacturing facilities
- Private fleet
- Centralized customer service
- Field support

COLOR OPTIONS

Stock	Upgraded	Premium
White	Almond Linen/Biscuit Bone	Black Mexican Sand Sand Bar Sterling Silver





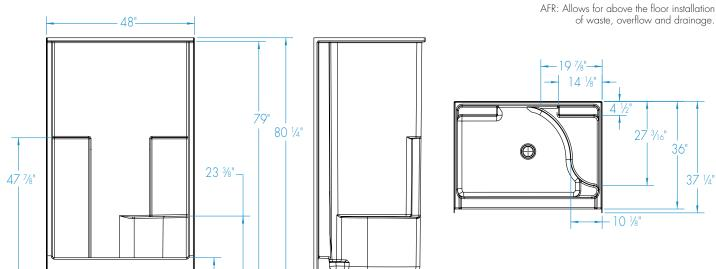


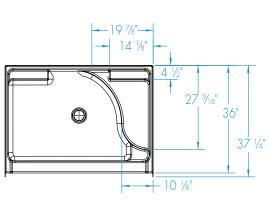
1483STSM

 $48 \times 36 \times 79$ inches

of waste, overflow and drainage.







FEATURES Ibs Dimensional Tolerance ± %". Dimensions needed for site preparation should be measured from the unit. Aquatic assumes no responsibility for preparatory work.

Model #	Material	Wall Finish	Pieces	Drain	Seat	Net Wt.	Pkg. Wt.
AFR Shower #1483STSM	AcrylX™	Smooth	1	Center	1 seat (LH or RH)	116	121

DIMENSIONS

Specifications	inches
Width: Overall / Net	48
Depth: Overall / Net	37 1/4 / 36
Height: Overall / Net	80 1/4 / 79
Enclosure Opening	44
Skirt Height	9
Drain Rough-In (from Back Wall)	15 %
Drain Rough-In (from Side Wall)	24
Drain: Diameter / Clearance	3 1/4 / 3 7/8

FRAMING DIMENSIONS inches

Туре	D Depth	W Width	H Height	А	В	С
Alcove	37 ½	48 1/8	_	Box Out	24	15 %

